Verderflex

Rollit 10 T



Description

The Verderflex Rollit 10 T is the dual head, standard pressure version of the Rollit series of liquid-lubrication-free hose pumps, designed for applications in the chemical, food, pharma, environmental and many other industries.

Features and benefits

- → Self priming and dry running capability
- → Excellent solids handling i.e. ideal for abrasive media
- → Gentle pumping of sensitive media
- No seal or valves
- → Pumping of viscous and aggressive media
- → FDA and ATEX approved

Technical data

Max. flow rate	250 l/hr	Max. motor power	0.37 kW
Max. pump speed	165 RPM	Max. temperature of medium	80°C *
Max. discharge pressure	2 bar	Hose ID	10 mm
Max. suction lift	7 mWc	Weight (including motor)	35 kg

^{* 60°}C continuous use, 80°C intermittent use

Materials

Materials	Paint detail
Aluminium Alloy	RAL 6018 (green) /
	RAL 7021 (black grey)
Aluminium Alloy	
3 rollers PTFE with 25% Carbon	
Carbon Steel	RAL 7021 (black grey)
Polypropylene hose tail	
Options:	
316 Stainless Steel hose tail, 316 Stainless Steel BSP threaded,	
316 Stainess Steel NPT threaded, 316 Stainess Steel BSPT BSP	
tapered thread, screw on 316 Stainless Steel ANSI 150lb flange,	
screw on DIN 316 Stainless Steel flange	
Natural Rubber (NR), Neoprene (CR) and Natural rubber food (FN)	
according to FDA CFR21	
	Aluminium Alloy Aluminium Alloy 3 rollers PTFE with 25% Carbon Carbon Steel Polypropylene hose tail Options: 316 Stainless Steel hose tail, 316 Stainless Steel BSP threaded, 316 Stainess Steel NPT threaded, 316 Stainess Steel BSPT BSP tapered thread, screw on 316 Stainless Steel ANSI 150lb flange, screw on DIN 316 Stainless Steel flange Natural Rubber (NR), Neoprene (CR) and Natural rubber food (FN)

Options and accessories

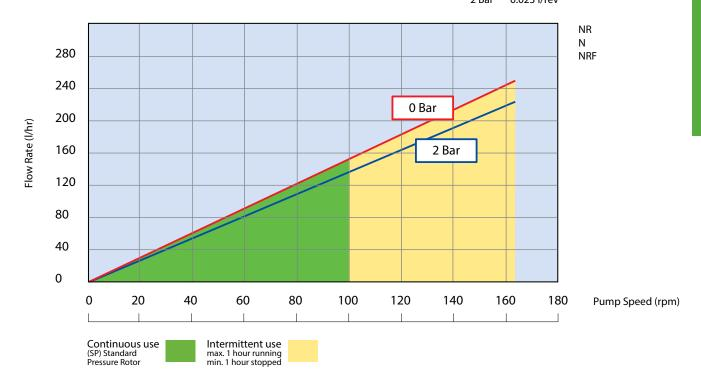
- → Special drive design depending on customers demands
- → Mechanical or electronic adjustment of speed and flow
- → Quick-coupling systems, flanges, hygienic fittings
- → Pulsation dampers
- → Hose monitor
- → Mobile mounting available
- → Special paint finishes
- → Pump control systems
- → Dosing systems

VERDERFLEX®

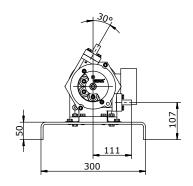
VerderflexRollit 10 T

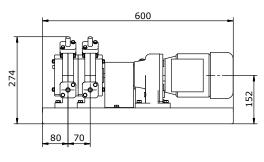


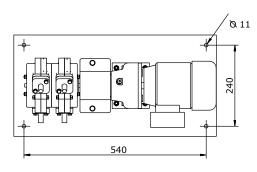
0 Bar 0.025 l/rev 2 Bar 0.023 l/rev



Flows are typical and were measured with water at 20°C with no suction lift or discharge pressure. Actual flows will vary according to suction conditions, discharge pressure and normal component production tolerances.







All dimensions are in mm.
All dimensions and weights are for guidance only.



Find your local supplier at www.verderflex.com

For construction installation and floor mounting drawings please contact your local authorised Verderflex® distributor.

